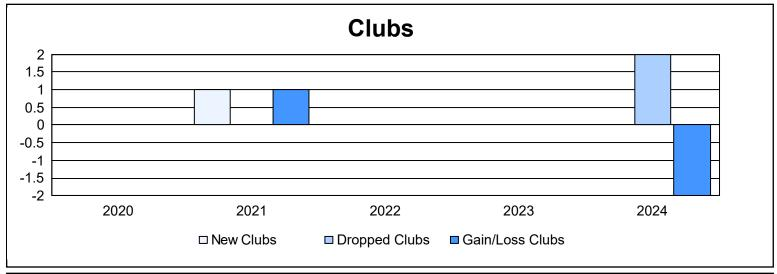
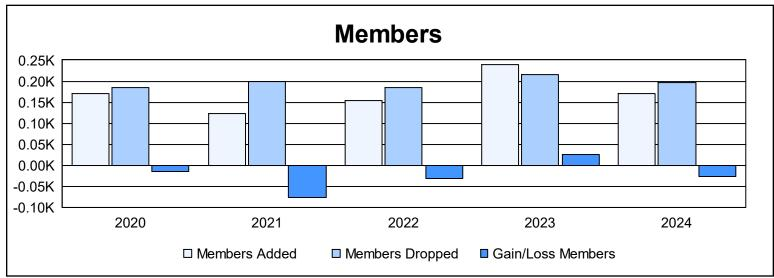
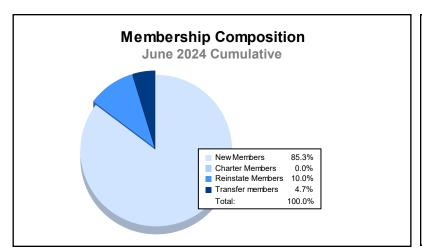
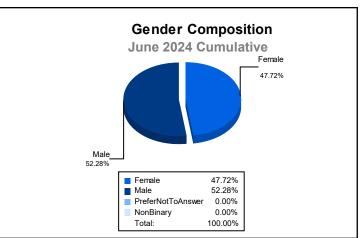
District 19 I As of June 2024 Cumulative

Year	New Clubs	Dropped Clubs	Gain/ Loss Clubs	New Members	Charter Members	Reinstate Members	Transfer Members	Total Member Added	Total Members Dropped	Gain/ Loss Members
2019-2020	0	0	0	150	0	8	12	170	184	-14
2020-2021	1	0	1	82	17	16	9	124	200	-76
2021-2022	0	0	0	131	2	8	13	154	185	-31
2022-2023	0	0	0	207	3	20	10	240	215	25
2023-2024	0	2	-2	145	0	17	8	170	197	-27
Average	0	0	0	143	4	14	10	172	196	-25









MBR0065 Page 2 of 2 9/11/2024 1:38:06PM